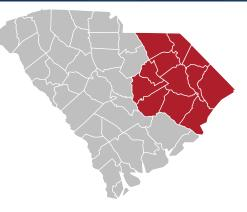
COVID-19 CHILD CARE SURVEY REGIONAL BRIEF

Understanding the Impact of COVID-19 on Young Children, their Families, and Child Care Needs in South Carolina's Pee Dee Region

Representing the voices of 143 parents and caregivers from all 12 counties in the Pee Dee region, this brief offers policymakers, advocates, and stakeholders timely insights into the status of families with children birth through age five. This brief aims to advance and inform data-driven, familycentered solutions to restoring and strengthening our state's early childhood system. There are 59,673 children birth through age five estimated to live in the Pee Dee region.



Respondent Demographics and Age of Young Children

Our most frequent respondents from the Pee Dee region were white and ages 35-44. Repondents were asked to report the number of children by age who lived in their home. In the Pee Dee region, a total of 234 children were reported and varied in age. The most frequently reported child ages were 4-5 years old (figure 1).

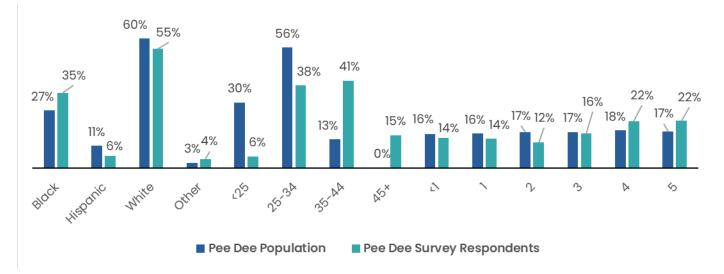


Figure 1. Demographic distribution of proxy population (blue; data sources explained in references), compared to demographics of survey respondents - (teal; number of unknown responses excluded: race/ethnicity [n=2]) – 143 total survey respondents reporting 234 total children under age 6.

71% worked full or part-time in the past month 77% of them identified as an essential worker



Disruptions in child care have required parents and caregivers of young children to modify or reduce their work schedules and child care arrangements.

Most parents and caregivers who responded from the Pee Dee are telecommuting, alternating work hours with someone in their household, or working fewer hours in order to provide child care (figure 2).

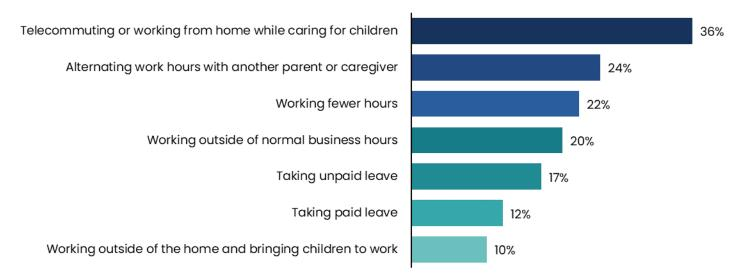


Figure 2. Responses to the question, "Have you or another parent/caregiver in your household experienced any of the following since March 13, 2020? Select all that apply." Total Pee Dee survey respondents = 143.

When a state of emergency was declared for the state of South Carolina on March 13, 2020, 48% of Pee Dee respondents were using a child care center, daycare, or preschool as the primary care arrangement for the young children in their households, compared to 31% of respondents at the time of the survey. Since March, the most common type of child care arrangement has been unpaid care by parents, family or friends. At the time of the survey, 48% or respondents used unpaid care, compared to 20% before the crisis. Of those using unpaid care, 46% say it is not ideal (figure 3).

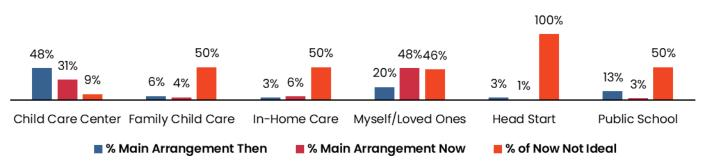


Figure 3. Diagram comparing percent of survey respondents' reported main child care arrangements before March 13 ("Then") and at the time of the survey response ("Now"). Also, the percent of each arrangement who report it is not ideal is displayed. Total survey respondents = 143. "Summer program/camp" (then: 0%; now: 1%; now, not ideal: 100%) or "other/unknown" (then: 6%; now: 7%; now, not ideal: 70%) responses not displayed. Interpret small numbers with caution.



Currently available child care options are not adequate for many working families, and this crisis poses a threat to the wellbeing of young children and their families.

When thinking about their child care arrangements for the next three months, survey respondents say they are most concerned about the increased likelihood that their child and family may be exposed to COVID-19 (figure 4).

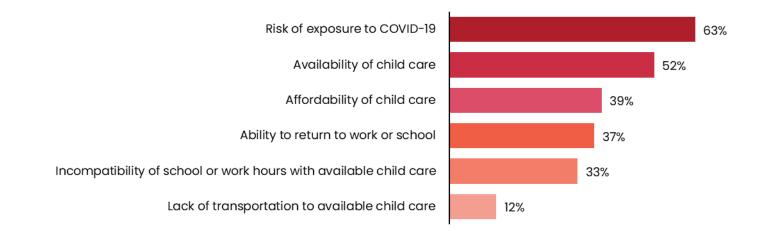


Figure 4. Percent of survey respondents reporting that they are very/moderately concerned about these issues; total survey respondents = 143 (unknown responses excluded: risk of exposure [n=4]; availability [n=1]; affordability [n=1]; return to work/school [n=2]; incompatible hours [n=2]; transportation [n=1]).

Parents and Caregivers' Pandemic-Related Worries and Anxiety



Figure 5. Percent of survey respondents reporting that they slightly/strongly agree that they worry about these issues; total survey respondents = 143 (number of unknown/not applicatble responses excluded: disruption [n=2]; opportunities [n=2]; mental health [n=1]).



78% of parents and caregivers

say they are more stressed and anxious than usual

Figure 6. Percent of survey respondents who reported that their current level of stress/ anxiety as a caregiver is much or somewhat higher than usual

Survey Administration and Brief Sample

The "COVID-19 Child Care Survey" administration is detailed in the full report [https://earlychildhoodsc.org/what-we-do/ covid-19-child-care-survey/]. In total, 3,261 responses were received. Those who responded "no" to the question, "Do you live in South Carolina and are the parent or primary caregiver of at least one child under age 6?" were excluded [n=680]. Then, those who reported zero for the number of children under age 6 when asked to report the number of individuals in their household by age group were excluded [n=146]. Finally, for any respondents who entered the drawing for 1 of 10 \$200 Visa gift cards at the end of the survey more than once, only their first response was counted in the final sample [n=4]. Further refinement of our sample was done to exclude those with an IP address outside of South Carolina [n=1,186]. Those who did not report their county of residence or a county from the Pee Dee region were excluded for this brief [n=1,102].

References

Regional population estimate of children under age 6 obtained from 2014-2018 American Community Survey (5 Year Estimates; Table B17024). US Census Bureau.

Proxy population for survey respondents' age and race/ethnicity obtained from South Carolina resident births 2014-2018. Regions based on DHEC definition. Data obtained from South Carolina Community Assessment Network. Office of Vital Statistics, South Carolina Department of Health and Environmental Control. Obtained 12 Aug 2020. [Available from: http://scangis.dhec.sc.gov/scan/bdp/tables/birthtable.aspx].

Proxy population for survey respondents' children by age group. Calculated by Chelsea Richard, South Carolina First Steps. Raw data obtained from Center for Disease Control and Prevention, National Center for Health Statistics. Obtained 28 Jul 2020. [Available from https://www.cdc.gov/nchs/nvss/bridged_race.htm/].

Acknowledgments

First, we would like to extend our gratitude to the survey respondents, as their candid feedback is invaluable to us. Second, we would like to acknowledge the Alliance for Early Success, without whose support and funding this project would not have been possible. Lastly, we would like to acknowledge our national, state, and local partners who gave us feedback on our survey instrument and whose reports were utilized as models for this one, particularly the Children's Movement of Florida.

Disclaimer

This report does not represent the views of the South Carolina Early Childhood Advisory Council, the United Way Association of South Carolina, South Carolina First Steps, or the Alliance for Early Success.

Suggested Citation

COVID-19 Child Care Regional Report: Pee Dee (October 2020). South Carolina Early Childhood Advisory Council, United Way Association of South Carolina, and South Carolina First Steps. [Available from: <u>https://earlychildhoodsc.org/what-we-do/covid-19-child-care-survey/</u>].









United Way Association of South Carolina